











## **EXCELSIOR INFORMA**

# COMPANY EMPLOYMENT SCHEMES OBTAINED FROM THE CHAMBER OF COMMERCE SYSTEM

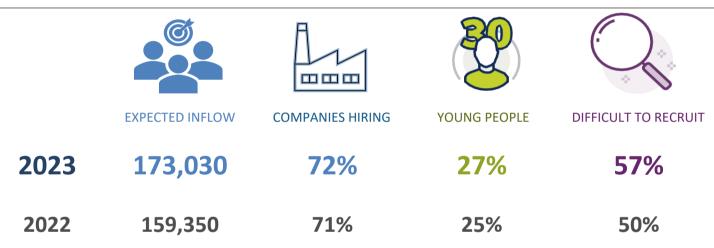
## Year 2023 Trentino Alto Adige

#### Introduction

In 2023, the positive trend in job demand planned by companies continues, albeit with a slower growth rate than that recorded in the previous two years. The number of companies that have planned to hire goes from around 785 thousand in 2022 to the current 823 thousand (+4.9%); more marked, equal to +6.4%, will be the increase in the number of workers joining the company workforce, which this year will reach 5.5 million units (compared to 5.2 in the previous year). The improvement in the Excelsior indicators is in line with the main labor market indicators detected by ISTAT, which in the second quarter of 2023 signal an increase in the employment rate (+1.2 points compared to the second quarter of 2022) and, at the same time, a reduction in the unemployment rate (-0.5 points).

However, the growth in demand for labor is accompanied by a greater difficulty for companies in finding the desired profiles, a problem which affects 45% of planned revenues in 2023 (compared to 41% the previous year) and which mainly derives (for approximately two cases out of three) from an insufficient presence of people in the labor market available to join the company. However, problems linked to the inadequacy of candidate preparation with respect to the needs of companies are less frequent (one case in three).

This publication focuses on the main characteristics of the revenues planned in the region for the year 2023.



SUMMARY	
Company areas of inclusion and the main professions	page 2
Main characteristics of workers requested by the companies	page 3
Characteristics of inflow by age group	page 4
Skills requested	page 5
Qualifications that offer the greatest job opportunities	page 6
Several characteristics of the companies	page 7
Note on methodology	page 8

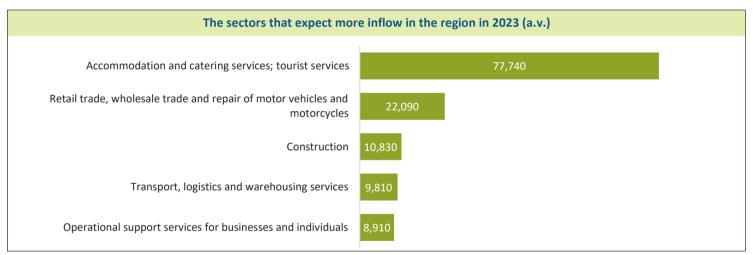


## Trentino Alto Adige

This page shows the main company areas of inclusion, with several characteristics regarding inflow, and the professions most requested by companies for 2022 in the region. It should be noted that, unless otherwise specified, the professions indicated in the bulletin refer to the classification of professions of ISTAT CP2021 (3 digit).

COMPANY AREAS OF INCLUSION AND MAIN PROFESSIONS

Characteristics of expected inflo	ow by business area in	the region in 202	23	
BUSINESS AREA	INFLOW (a.v.)	% of total	% up to 29 years	% difficult to recruit
Total	173,030	100.0	26.5	56.7
Direction and General services areas	5,010	2.9	32.4	49.1
Administrative areas	5,110	3.0	28.5	44.7
Technical and planning areas	15,280	8.8	39.1	70.1
Area of production of goods and provision of the service	103,430	59.8	22.0	57.4
Commercial and sales areas	29,300	16.9	36.1	50.3
Logistics areas	14,920	8.6	22.9	57.9



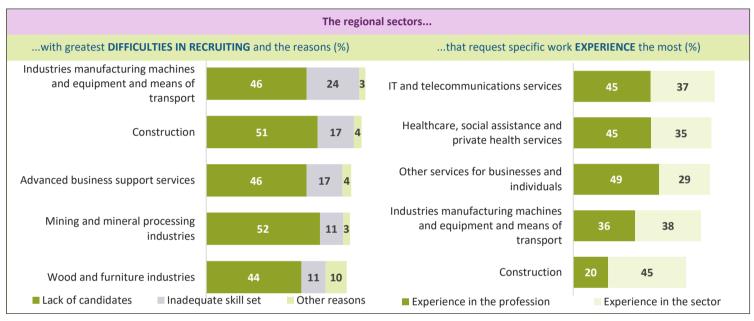


## MAIN CHARACTERISTICS OF WORKERS REQUESTED BY COMPANIES

The main characteristics of the incoming figures are summarised below, organised by sector. The data concerns the difficulties in recruiting, experience required, gender and type of contract requested; the figure for the region is compared with that of the geographical distribution and the national figure.

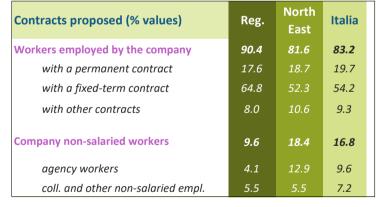
Difficulty in recruiting (%)	Reg.	North East	Italia
Total, of which:	56.7	50.4	45.1
for lack of candidates	41.5	33.7	28.4
due to inadequate skill set	10.6	12.1	12.4
for other reasons	4.6	4.7	4.3

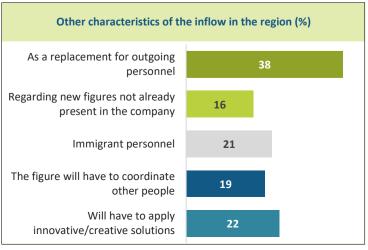
Experience requested (%)	Reg.	North East	Italia	
Total, of which:	62.6	61.1	65.3	
in the profession	22.3	21.0	22.2	
in the sector	40.3	40.1	43.1	
non requested	37.4	38.9	34.7	



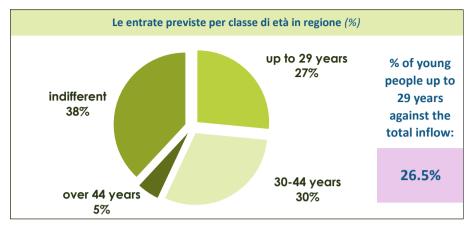
Gender requested (%)	Reg.	North East	Italia
female	19.5	18.7	18.0
male	22.4	31.1	31.8
equally suitable	58.1	50.2	50.2

The main sectors that expect inflow of	f female	persor	nnel (%)			
Cultural, sports and other personal services	32	14	54			
Healthcare, social assistance and private health services	32	1	67			
Retail trade, wholesale trade and repair of motor vehicles and motorcycles	26	24	50			
Operational support services for businesses and individuals	25	18	57			
IT and telecommunications services	24	13	63			
■ female ■ male ■ equally suitable						





## **CHARACTERISTICS OF INFLOW BY AGE GROUP**



A specific detailed study concerns the age groups of the professional figures requested by companies in the region in 2023, with a detailed breakdown of the professions most requested and of the main business sectors that plan inflow from the younger segment, i.e. the figures with an age explicitly indicated by companies as "up to 29 years".

The report that includes "difficulties in recruiting" offers key ideas for analysis with regard to the relationship between training and companies.

#### The professions with the greatest difficulty in recruiting young people (expected inflow of young people - % share and a.v.) aifficult to Average difficulty in recruiting young people Inflow of recruit young Trentino Alto Adige region 57% young people neonle Life science specialists 89% 310 350 Blacksmiths, tool makers 88% 290 330 Conductors of railway trains and operators of vehicles on rails and 86% 330 380 cableways Specialized workers installation/maintenance of electrical/electronic 520 620 83% equipment IT, telematics and telecommunications technicians 80% 790 980 Automatic and semi-automatic machine operators. for processing metal 77% 380 490 and prod. minerals Specialized workers assigned to finishing constructions 69% 1,460 2,110 Engineering technicians 68% 430 640 Teachers in professional training, instructors, coaches, athletes 67% 330 490 Craft mechanics, fitters, repairers, maintenance workers on fixed/mobile 67% 730 1,090



## **SKILLS REQUESTED**

A skill is the "proven ability to use, in work situations or in professional and personal development, a structured set of knowledge and skills acquired in formal, non-formal or informal learning contexts". This section analyses some of the main skills required by companies for incoming profiles, as well as an in-depth analysis of the main fields of study in the territory and the skills required for each of them.



The companies assign each skill a score from 0 (non-requested skill) to 4: the basic level corresponds to the percentage of companies that assign a score of 1 to that skill, the medium level a score of 2 and the high level a score of 3 or 4.

Skills considered of "high" importance according to the main fields of study in the region*										
Кеу:	Soft Green Technological						Communicative			
from 1% to 33%	0	bū	уlsno		and	Use mathematical and computer methods and languages	10	ologies cesses	ompany talian	Communicate company information in foreign languages
from 34% to 66%	Work in a group	Problem solving	Work autonomously	ity and billity	Energy saving and environmental sustainability	Use mathematical computer methods languages	Use digital skills	Use "4.0" technologies to innovate processes	Communicate company information in Italian	Communicate compan information in foreign languages
from 67% to 100%	Work ir	Probler	Work a	Flexibility and adaptability	Energy enviro sustair	Use mather computer ranguages	Use dig	Use "4. to inno	Commu	Communic informatio languages
UNIVERSITY	83%	74%	65%	88%	40%	34%	62%	18%	50%	35%
Teaching and education specialisation	89%	57%	58%	96%	52%	4%	40%	3%	34%	19%
Economics specialisation	81%	86%	68%	91%	40%	36%	73%	22%	63%	48%
Pharmaceutical chemical specialisation	84%	63%	57%	79%	33%	49%	63%	21%	75%	36%
HIGHER TECHNICAL EDUCATION (HTE) (ITS Academy)	76%	67%	74%	74%	37%	38%	76%	26%	65%	27%
SECONDARY (5-year diploma)	65%	51%	54%	71%	44%	24%	39%	16%	51%	27%
Administration, finance and marketing specialisation	72%	57%	56%	73%	43%	30%	57%	13%	54%	30%
Tourism, food and wine and hospitality specialisation	60%	41%	54%	69%	44%	19%	25%	16%	59%	41%
Mechanics, mechatronics and energy specialisation	53%	53%	52%	72%	47%	25%	33%	28%	40%	13%
Professional QUALIFICATION (3-year) or professional DIPLOMA (4-year)**	51%	31%	43%	57%	42%	9%	6%	8%	36%	20%
Catering specialisation	60%	33%	46%	57%	44%	9%	5%	11%	45%	33%
Promotion and reception services specialisation	40%	27%	47%	57%	49%	14%	10%	8%	41%	23%
Agri-food processing specialisation	49%	27%	38%	52%	43%	6%	2%	4%	25%	8%

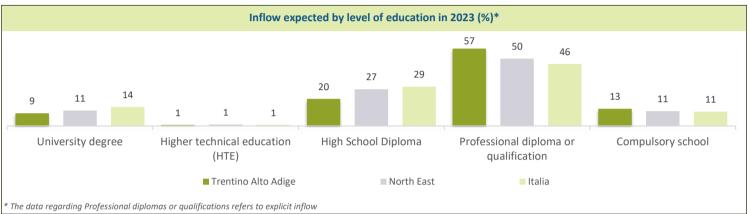
<sup>\*</sup> The skills with "high" importance are those to which the companies assign a score of 3 or 4.

<sup>\*\*</sup> The data refers to the potential inflow with a professional diploma or qualification. Please refer to the introductory text on page 6 "The fields of study that offer greatest job opportunities" for the definition of potential inflow.

### **Trentino Alto Adige**

## FIELDS OF STUDY THAT OFFER THE GREATEST JOB OPPORTUNITIES

Below, there is some data related to the levels of education and qualifications most requested of the inflow of professional figures in 2023. Data on the demand for workers with professional diplomas or qualifications is presented based on two different approaches. In fact, in addition to workers with professional diplomas and qualifications expressly indicated ("explicit inflow"), companies are looking for workers who generically went through "compulsory education". With a specific in-depth study, there have been cases in which the request for workers who have generically gone through "compulsory education" was associated with professions for which there are three-year professional training courses formally included among the 26 in the State Regional Agreement of 1 August 2019. A further potential demand for professional qualifications was thus identified and, when added to the demand explicitly expressed by the companies as part of the survey, provides an overall estimate of the "potential inflow" expected by the companies for which a professional qualification is required.



The field	s of study most high	hly requested in the regio	n		
		Expected inflow (a.v.)	% of the total	% difficult to recruit	% with experience
niversity		16,290	9%	61%	89%
f whom with post-graduate education		2,220	14%	70%	93%
Teaching and education specialisation			3,810	64%	97%
Economics specialisation			3,650	40%	86%
Pharmaceutical chemical specialisation		1,430		73%	78%
igher technical education (HTE) ITS Academy		1,370	1%	76%	82%
ECONDARY (5-year diploma)		34,640	20%	56%	70%
Administration, finance and marketing specialisation			10,980	45%	60%
Tourism, food and wine and hospitality specialisation			8,890	62%	<b>79</b> %
Mechanics, mechatronics and energy specialisation	2,7	750		74%	<b>72</b> %
rofessional qualification (3-year) or	explicit inflow	86,030	50%	60%	60%
rofessional diploma (4-year)	potential inflow	98,760	<b>57</b> %	59%	58%
Catering specialisation			36,680 42,620	66%	69%
Promotion and reception services specialisation	8,870 9,240	)		50%	51%
Agri-food processing specialisation	5,150 7,090		olicit inflow tential inflow	70%	65%
		The percentages of difficult to	recruit inflow and inflow	with experience ref	fer to explicit inflo
	explicit inflow	34,710	20%	48%	48%
ompulsory school	potential inflow	21,980	13%	45%	49%

## SOME CHARACTERISTICS OF THE COMPANIES

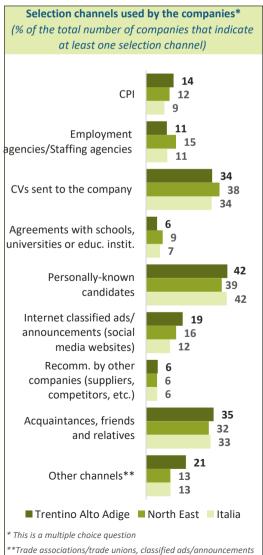
This page presents several characteristics of the companies that are hiring, highlighting the relative share of the total number of companies with employees present in the region, and detailed breakdown by size class. The training carried out by companies for their employees in 2021 and 2022 and the share of companies that hosted trainees/interns in 2022 is also analysed. The page also presents some data on the investments made by companies in the various areas of digital transformation in 2023 and on the channels for selecting incoming personnel.



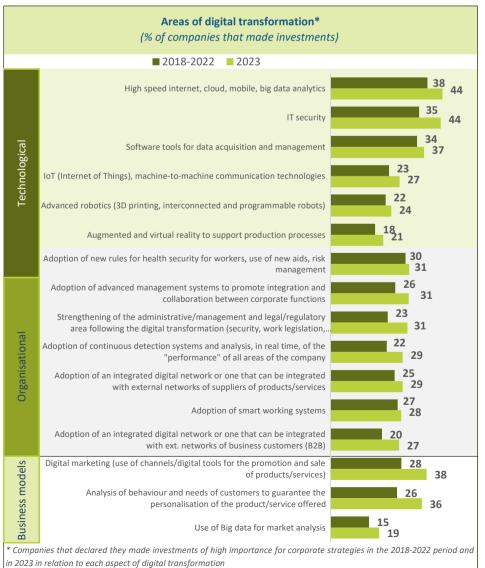








in newspapers, labour consultants, other channel



#### **NOTE ON METHODOLOGY**

The data presented came from the Excelsior survey carried out by Unioncamere in agreement with the National Agency for Active Labor Policies. The survey, which is included in the National Statistical Program (UCC-00007) among those that require a response, has been carried out on a monthly basis since 2017.

The information contained in this bulletin was acquired by processing all the information obtained through the monthly surveys carried out until August 2023, mainly using the CAWI compilation technique and carrying out approximately 275,000 interviews with companies, a representative sample of companies with employees to 2022 of the various industrial and service sectors. The estimate of the forecast of income flows is obtained by modeling the historical series of data taken from administrative sources on businesses and employment, appropriately integrated with the sample data relating to each monthly survey. Revenue (i.e. the number of employment contracts that companies intend to stipulate in a certain period) and the related characteristics refer to the hiring of employees and the flows of collaborators, temporary workers and other non-employed workers. The data relating to the forecasts for the entire year therefore no longer derive from a specific annual survey, but from the integrated processing of the available monthly surveys.

In this bulletin the analysis focuses mainly on the characteristics of the income planned for the year 2023, according to the professional profiles and levels of education required. There are also some qualitative comparisons with the 2022 data. The results of the survey are available at provincial and regional level according to a variable number of economic sectors, obtained as a merger of economic activity codes of the ATECO2007 classification. The distribution of expected revenue by "professional group" refers to the codes of the ISTAT CP2021 classification.

Excelsior Informa is created by Unioncamere in collaboration with ANPAL as part of the Excelsior Information System.

For further information, please consult the website: http://excelsior.unioncamere.net where data and analyzes relating to all regions and provinces are available.

Partial or total reproduction and/or dissemination of the tables contained in this publication is permitted exclusively with full citation of the source: **Unioncamere-ANPAL, Excelsior Information System, 2023.**