











# **EXCELSIOR INFORMA**

# COMPANY EMPLOYMENT SCHEMES OBTAINED FROM THE CHAMBER OF COMMERCE SYSTEM

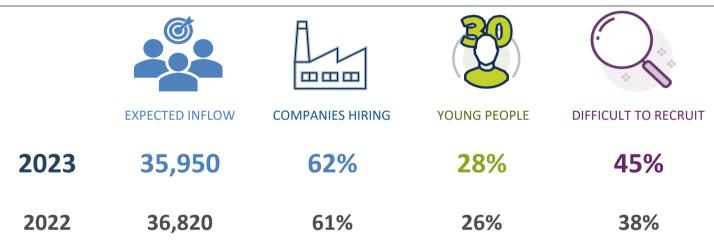
Year 2023 Basilicata

#### Introduction

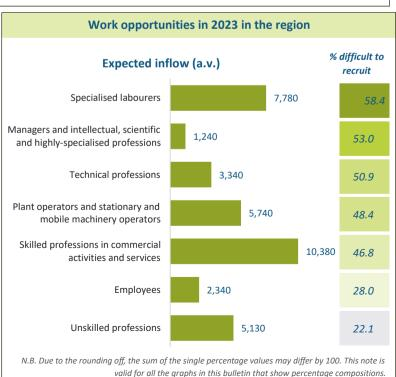
In 2023, the positive trend in job demand planned by companies continues, albeit with a slower growth rate than that recorded in the previous two years. The number of companies that have planned to hire goes from around 785 thousand in 2022 to the current 823 thousand (+4.9%); more marked, equal to +6.4%, will be the increase in the number of workers joining the company workforce, which this year will reach 5.5 million units (compared to 5.2 in the previous year). The improvement in the Excelsior indicators is in line with the main labor market indicators detected by ISTAT, which in the second quarter of 2023 signal an increase in the employment rate (+1.2 points compared to the second quarter of 2022) and, at the same time, a reduction in the unemployment rate (-0.5 points).

However, the growth in demand for labor is accompanied by a greater difficulty for companies in finding the desired profiles, a problem which affects 45% of planned revenues in 2023 (compared to 41% the previous year) and which mainly derives (for approximately two cases out of three) from an insufficient presence of people in the labor market available to join the company. However, problems linked to the inadequacy of candidate preparation with respect to the needs of companies are less frequent (one case in three).

This publication focuses on the main characteristics of the revenues planned in the region for the year 2023.



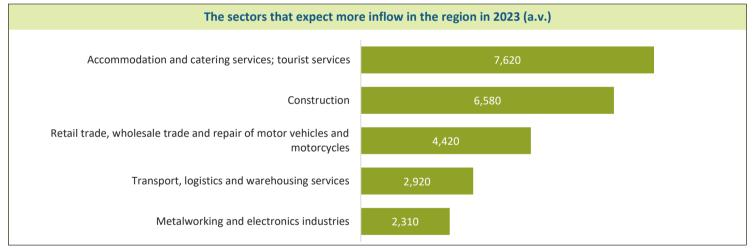
SUMMARY	
Company areas of inclusion and the main professions	page 2
Main characteristics of workers requested by the companies	page 3
Characteristics of inflow by age group	page 4
Skills requested	page 5
Qualifications that offer the greatest job opportunities	page 6
Several characteristics of the companies	page 7
Note on methodology	page 8



# COMPANY AREAS OF INCLUSION AND MAIN PROFESSIONS

This page shows the main company areas of inclusion, with several characteristics regarding inflow, and the professions most requested by companies for 2022 in the region. It should be noted that, unless otherwise specified, the professions indicated in the bulletin refer to the classification of professions of ISTAT CP2021 (3 digit).

Characteristics of expected inflow by business area in the region in 2023									
BUSINESS AREA	INFLOW (a.v.)	% of total	% up to 29 years	% difficult to recruit					
Total	35,950	100.0	28.1	45.4					
Direction and General services areas	1,020	2.8	32.0	43.8					
Administrative areas	1,040	2.9	15.9	41.4					
Technical and planning areas	6,360	17.7	22.8	51.2					
Area of production of goods and provision of the service	17,500	48.7	28.5	45.9					
Commercial and sales areas	5,500	15.3	42.4	39.1					
Logistics areas	4,540	12.6	18.8	44.2					



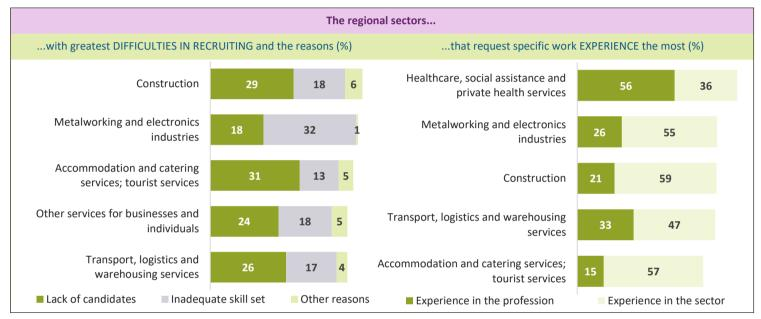


# MAIN CHARACTERISTICS OF WORKERS REQUESTED BY COMPANIES

The main characteristics of the incoming figures are summarised below, organised by sector. The data concerns the difficulties in recruiting, experience required, gender and type of contract requested; the figure for the region is compared with that of the geographical distribution and the national figure.

Difficulty in recruiting (%)	Reg.	and	Italia
Total, of which:	45.4	40.9	45.1
for lack of candidates	25.0	24.3	28.4
due to inadequate skill set	16.7	12.9	12.4
for other reasons	3.8	3.8	4.3

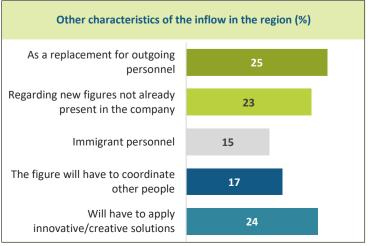
L'esperienza richiesta (%)	Reg.	and	Italia	
Total, of which:	71.7	70.2	65.3	
in the profession	22.5	22.1	22.2	
in the sector	49.2	48.1	43.1	
non requested	28.3	29.8	34.7	



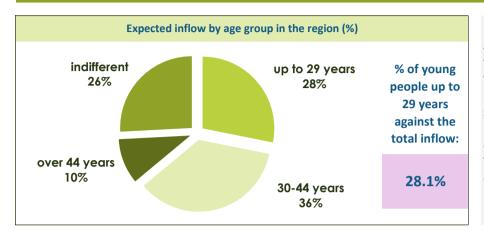
Gender requested (%)	Reg.	and islands	Italia
female	17.8	17.8	18.0
male	43.5	34.3	31.8
equally suitable	38.7	47.9	50.2

The main sectors that expect in	flow of f	emale per	sonnel (%)		
Healthcare, social assistance and private health services	41	2	57		
Other services for businesses and individuals	35	22	43		
Accommodation and catering services; tourist services	29	15	56		
Retail trade, wholesale trade and repair of motor vehicles and motorcycles	26	42	33		
Cultural, sports and other personal services	23	26	51		
■ female ■ male ■ equally suitable					



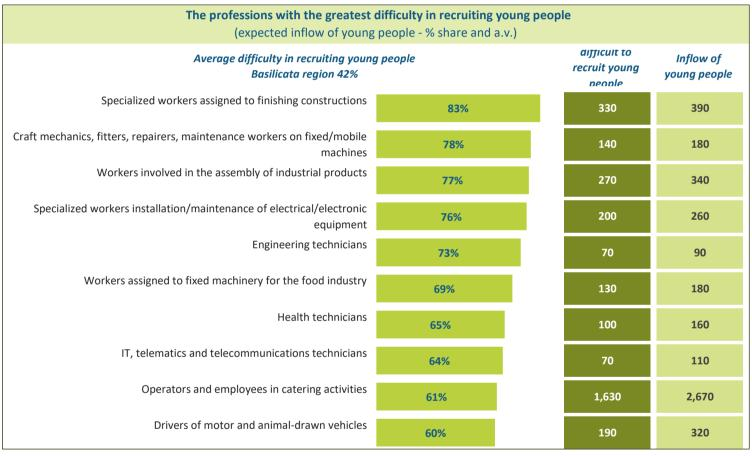


# **CHARACTERISTICS OF INFLOW BY AGE GROUP**



A specific detailed study concerns the age groups of the professional figures requested by companies in the region in 2023, with a detailed breakdown of the professions most requested and of the main business sectors that plan inflow from the younger segment, i.e. the figures with an age explicitly indicated by companies as "up to 29 years".

The report that includes "difficulties in recruiting" offers key ideas for analysis with regard to the relationship between training and companies.





# **SKILLS REQUESTED**

| 5

A skill is the "proven ability to use, in work situations or in professional and personal development, a structured set of knowledge and skills acquired in formal, non-formal or informal learning contexts". This section analyses some of the main skills required by companies for incoming profiles, as well as an in-depth analysis of the main fields of study in the territory and the skills required for each of them.



The companies assign each skill a score from 0 (non-requested skill) to 4: the basic level corresponds to the percentage of companies that assign a score of 1 to that skill, the medium level a score of 2 and the high level a score of 3 or 4.

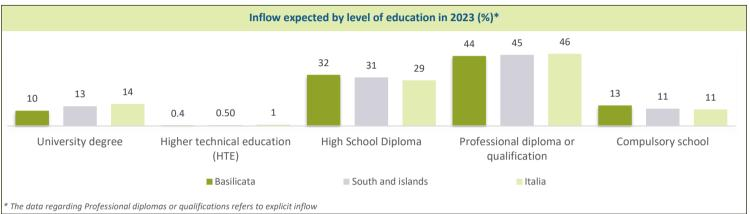
Competenze ritenute di "elevata" importanza secondo i principali indirizzi di studio in regione*										
Кеу:	Soft Green Technological							ıl	Communicative	
from 1% to 33%	0	b0	ously		and	cal and ods and	10	ologies cesses	ompany talian	Communicate company information in foreign languages
from 34% to 66%	Work in a group	Problem solving	Work autonomously	ity and bility	Energy saving and environmental sustainability	Use mathematical and computer methods and languages	Use digital skills	Use "4.0" technologies to innovate processes	Communicate company information in Italian	Communicate compan information in foreign languages
from 67% to 100%	Work ir	Probler	Work a	Flexibility and adaptability	Energy enviro sustair	Use mathe computer languages	Use dig	Use "4. to inno	Commu	Communic informatio languages
UNIVERSITY	75%	72%	66%	80%	48%	38%	58%	30%	55%	36%
Economics specialisation	74%	79%	67%	79%	48%	51%	72%	26%	49%	39%
Civil engineering and architecture specialisation	71%	55%	66%	72%	61%	36%	65%	36%	54%	21%
Teaching and education specialisation	78%	69%	64%	81%	36%	11%	37%	11%	29%	16%
HIGHER TECHNICAL EDUCATION (HTE) (ITS Academy)	82%	88%	78%	92%	75%	48%	64%	47%	48%	19%
SECONDARY (5-year diploma)	68%	51%	<b>52</b> %	75%	<b>57</b> %	23%	30%	21%	46%	20%
Tourism, food and wine and hospitality specialisation	68%	38%	52%	76%	65%	16%	15%	23%	58%	33%
Administration, finance and marketing specialisation	77%	62%	49%	75%	50%	31%	60%	15%	54%	20%
Mechanics, mechatronics and energy specialisation	39%	38%	44%	55%	52%	13%	6%	25%	16%	4%
Professional QUALIFICATION (3-year) or professional DIPLOMA (4-year)**	47%	30%	37%	60%	46%	12%	5%	11%	28%	6%
Building specialisation	43%	24%	37%	58%	46%	16%	0%	11%	23%	0%
Catering specialisation	57%	28%	45%	63%	46%	14%	5%	10%	39%	22%
Mechanical specialisation	45%	29%	27%	59%	43%	5%	7%	11%	17%	0%

<sup>\*</sup> The skills with "high" importance are those to which the companies assign a score of 3 or 4.

<sup>\*\*</sup> The data refers to the potential inflow with a professional diploma or qualification. Please refer to the introductory text on page 6 "The fields of study that offer greatest job opportunities" for the definition of potential inflow.

# FIELDS OF STUDY THAT OFFER THE GREATEST JOB OPPORTUNITIES

Below, there is some data related to the levels of education and qualifications most requested of the inflow of professional figures in 2023. Data on the demand for workers with professional diplomas or qualifications is presented based on two different approaches. In fact, in addition to workers with professional diplomas and qualifications expressly indicated ("explicit inflow"), companies are looking for workers who generically went through "compulsory education". With a specific in-depth study, there have been cases in which the request for workers who have generically gone through "compulsory education" was associated with professions for which there are three-year professional training courses formally included among the 26 in the State Regional Agreement of 1 August 2019. A further potential demand for professional qualifications was thus identified and, when added to the demand explicitly expressed by the companies as part of the survey, provides an overall estimate of the "potential inflow" expected by the companies for which a professional qualification is required.

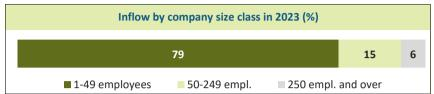


The fields	of study most hig	hly requested	in the region			
			ed inflow a.v.)	% of the total	% difficult to recruit	% with experience
Iniversity		3,	490	10%	50%	90%
f whom with post-graduate education			538	15%	<i>55%</i>	<b>92</b> %
Economics specialisation				890	43%	81%
Civil engineering and architecture specialisation			530		34%	93%
Teaching and education specialisation		420			52%	94%
ligher technical education (HTE) ITS Academy		1	L <b>30</b>	0%	78%	85%
ECONDARY (5-year diploma)		11	,660	32%	45%	69%
Tourism, food and wine and hospitality specialisation				3,090	60%	80%
Administration, finance and marketing specialisation			2,370		29%	53%
Mechanics, mechatronics and energy specialisation		1,140			60%	<b>75</b> %
rofessional qualification (3-year) or	explicit inflow	12	,470	35%	46%	74%
rofessional diploma (4-year)	potential inflow	15	,990	44%	48%	74%
Building specialisation		2	2,440	4,060	48%	85%
Catering specialisation		2,21	L0 2,780		51%	72%
Mechanics specialisation		1,560 1,900		e esplicite e potenziali	55%	78%
		The percentage	es of difficult to re	cruit inflow and inflo	w with experience ref	er to explicit infl
	explicit inflow	8.	200	23%	42%	63%
ompulsory school	potential inflow		680	13%	33%	56%

#### SOME CHARACTERISTICS OF THE COMPANIES

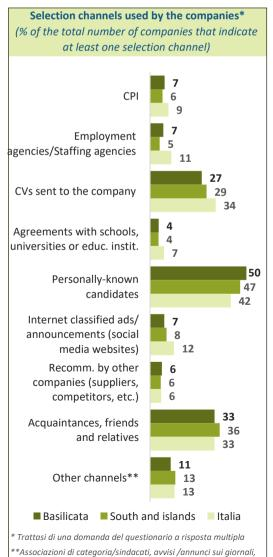
This page presents several characteristics of the companies that are hiring, highlighting the relative share of the total number of companies with employees present in the region, and detailed breakdown by size class. The training carried out by companies for their employees in 2021 and 2022 and the share of companies that hosted trainees/interns in 2022 is also analysed. The page also presents some data on the investments made by companies in the various areas of digital transformation in 2023 and on the channels for selecting incoming personnel.



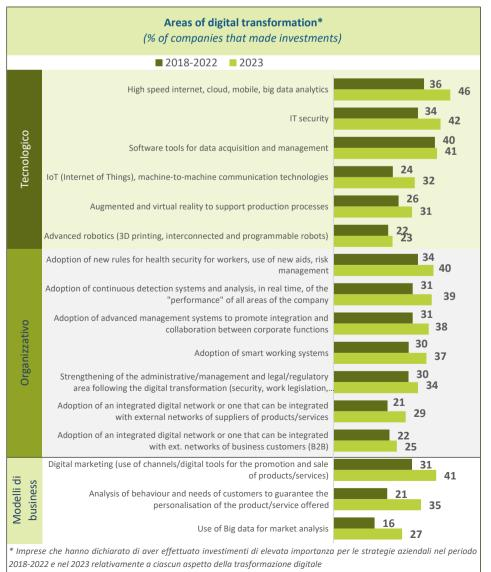








consulenti del lavoro, altro canale



# NOTE ON METHODOLOGY

The data presented came from the Excelsior survey carried out by Unioncamere in agreement with the National Agency for Active Labor Policies. The survey, which is included in the National Statistical Program (UCC-00007) among those that require a response, has been carried out on a monthly basis since 2017.

The information contained in this bulletin was acquired by processing all the information obtained through the monthly surveys carried out until August 2023, mainly using the CAWI compilation technique and carrying out approximately 275,000 interviews with companies, a representative sample of companies with employees to 2022 of the various industrial and service sectors. The estimate of the forecast of income flows is obtained by modeling the historical series of data taken from administrative sources on businesses and employment, appropriately integrated with the sample data relating to each monthly survey. Revenue (i.e. the number of employment contracts that companies intend to stipulate in a certain period) and the related characteristics refer to the hiring of employees and the flows of collaborators, temporary workers and other non-employed workers. The data relating to the forecasts for the entire year therefore no longer derive from a specific annual survey, but from the integrated processing of the available monthly surveys.

In this bulletin the analysis focuses mainly on the characteristics of the income planned for the year 2023, according to the professional profiles and levels of education required. There are also some qualitative comparisons with the 2022 data. The results of the survey are available at provincial and regional level according to a variable number of economic sectors, obtained as a merger of economic activity codes of the ATECO2007 classification. The distribution of expected revenue by "professional group" refers to the codes of the ISTAT CP2021 classification.

Excelsior Informa is created by Unioncamere in collaboration with ANPAL as part of the Excelsior Information System.

For further information, please consult the website: http://excelsior.unioncamere.net where data and analyzes relating to all regions and provinces are available.

Partial or total reproduction and/or dissemination of the tables contained in this publication is permitted exclusively with full citation of the source: **Unioncamere-ANPAL, Excelsior Information System, 2023.**