







#### UNIONCAMERE

### **EXCELSIOR INFORMA**

# COMPANY EMPLOYMENT SCHEMES OBTAINED FROM THE CHAMBER OF COMMERCE SYSTEM

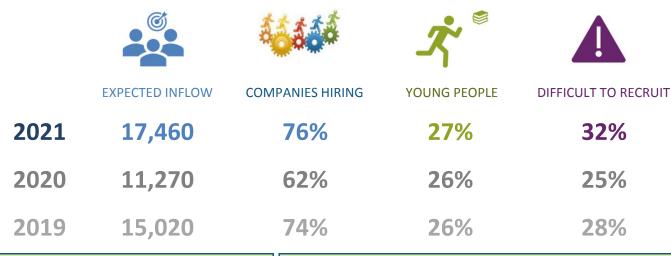


Valle d'Aosta Year 2021

#### Introduction

In line with the climate of economic recovery characterising the current year, an increase in employment needs by the Italian business system is expected. In fact, 61% of the total number of companies with employees in industry and services plan to hire workers in 2021, a percentage that is returning to the pre-pandemic level, after a significant decline in 2020. The inflow expected in 2021 - with any contractual form - is approximately 4.6 million units, thereby fully returning to the 2019 levels. This rapid recovery is also accompanied by an increase in the difficulty companies experience in recuiting the professional profiles they are seeking, which involves almost a third of the expected inflow and which can also be attributed to a growing level of experience requested from candidates. The major problems in recruitment will mainly concern specialised profiles: managers and specialists with in-depth knowledge, also of a scientific nature (about 40% will be difficult to recruit) and above all skilled labourers (46%).

This publication focuses on the main characteristics of the inflow planned in the region for the year 2021.



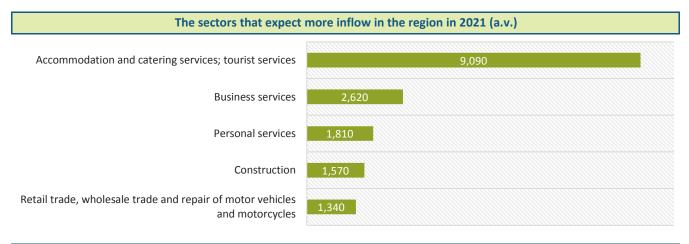
SUMMARY		Work opportunities in 2021 in the region			
			Expected inflow (a.v.)	% diffic	
Company areas of inclusion and the main professions	page 2	Technical professions	1,030		45.6
Main characteristics of workers requested by the companies	page 3	Managers and Intellectual, scientific and highly-spec. prof.	460		41.5
Characteristics of inflow by age group	page 4	Specialised labourers	2,050		36.0
Skills requested	page 5	Skilled professions in commercial activities and services		8,350	35.9
Quifications that offer the greatest job opportunities	page 6	Plant operators and stationary and mobile machinery operators	1,140		27.8
Several characteristics of the companies	page 7	Office workers	1,190		20.7
Note on methodology	page 8	Unskilled professions	3,230		18.4

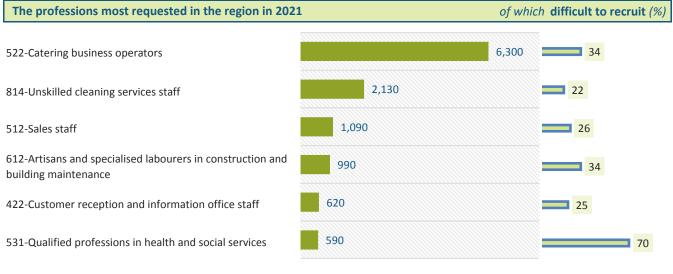
N.B. Due to the rounding off, the sum of the single percentage values may differ by 100. This note is valid for all the graphs in this bulletin that show percentage compositions.

#### **COMPANY AREAS OF INCLUSION AND MAIN PROFESSIONS**

This page shows the main company areas of inclusion, with several characteristics regarding inflow, and the professions most requested by companies for 2021 in the region. It should be noted that, unless otherwise specified, the professions indicated in the bulletin refer to the classification of professions of ISTAT CP2011 (3 digit).

Characteristics of expected inflow by business area in the region in 2021									
COMPANY AREA	INFLOW (a.v.)	% of total	% up to 29 years	% difficult to recruit					
Total	17,460	100.0	26.9	31.8					
Direction and General services areas	390	2.2	48.7	39.0					
Administrative areas	380	2.2	29.2	18.4					
Technical and planning areas	1,640	9.4	24.8	32.4					
Area of production of goods and provision of the service	11,470	65.7	24.0	34.4					
Commercial and sales areas	2,470	14.1	40.8	25.3					
Logistics areas	1,110	6.4	21.3	20.8					





#### MAIN CHARACTERISTICS OF WORKERS REQUESTED BY COMPANIES

The main characteristics of the incoming figures are summarised below, organised by sector. The data concerns the difficulties in recruiting, experience required, gender and type of contract requested; the figure for the region is compared with that of the geographical distribution and the national figure.

Difficulty in recruiting (%)	Reg.	North West	Italy
Total, of which:	31.8	33.6	32.2
for lack of candidates	17.6	16.9	16.2
due to inadequate skill set	12.0	13.2	12.8
for other reasons	2.2	3.4	3.2

Experience requested (%)	Reg.	North West	Italy
Total, of which:	64.5	67.9	68.7
in the profession	16.8	23.3	21.9
in the sector	47.7	44.6	46.8
non requested	35.5	32.1	31.3

#### The regional sectors...

...with greatest **DIFFICULTIES IN RECRUITING** and the reasons (%)

...that request specific work **EXPERIENCE** the most (%)

■ Experience in the profession





Experience in the sector

Gender requested (%)	Reg.	North West	Italy
Female	21.8	18.1	18.6
Male	27.7	33.7	34.0
equally suitable	50.5	48.3	47.3

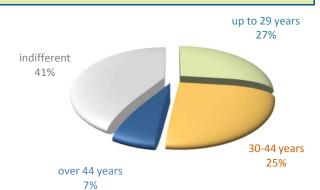
Contracts proposed (% values)	Reg.	West	Italy
Workers employed by the company	90.3	76.4	81.4
with a permanent contract	10.6	19.7	17.0
with a fixed-term contract	70.6	47.7	55.9
with other contracts	9.2	9.0	8.6
Company non-salaried workers	9.7	23.6	18.6
agency workers	5.5	14.6	9.8
coll. and other non-salaried empl.	4.2	9.0	8.8

The main sectors that expect	inflow	of fem	ale persoi	nnel (%)
Retail trade, wholesale trade and repair of motor vehicles and motorcycles	34	:	22	44
Accommodation and catering services; tourist services	25	20	5	6
Industry	22		56	22
Personal services	21	6	73	
Business services	18	25	5	8
<b>■</b> Female	Male		equally s	uitable

Other characteristics of	the inflow in the region (%)
As a replacement for outgoing personnel	33
Regarding new figures not already present in the company	47
Immigrant personnel	14
The figure will have to coordinate other people	16
Will have to apply innovative/creative solutions	19

#### **CHARACTERISTICS OF INFLOW BY AGE GROUP**

#### Expected inflow by age group in the region (%)



# % of young people up to 29 years against the total inflow:

26.9%

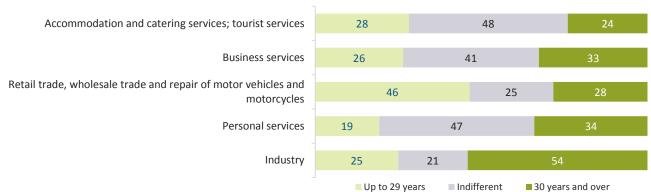
A specific detailed study concerns the age groups of the professional figures requested by companies in the region in 2021, with a detailed breakdown of the professions most requested and of the main business sectors that plan inflow from the younger segment, i.e. the figures with an age explicitly indicated by companies as "up to 29 years". The report that includes "difficulties in recruiting" offers key ideas for analysis with regard to the relationship between training and companies.

## The professions with the greatest difficulty in recruiting young people

(expected inflow of young people - % share and a.v.)





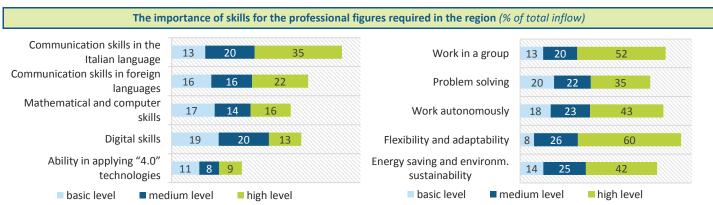


The top sectors for inflow of young people up to 29 years have been selected, as an absolute value

Valle d'Aosta
Year 2021 Page 5

#### **SKILLS REQUESTED**

A skill is the "proven ability to use, in work situations or in professional and personal development, a structured set of knowledge and skills acquired in formal, non-formal or informal learning contexts". This section analyses some of the main skills required by companies for incoming profiles, as well as an in-depth analysis of the main fields of study in the territory and the skills required for each of them.



The companies assign each skill a score from 0 (non-requested skill) to 4: the basic level corresponds to the percentage of companies that assign a score of 1 to that skill, the medium level a score of 2 and the high level a score of 3 or 4.

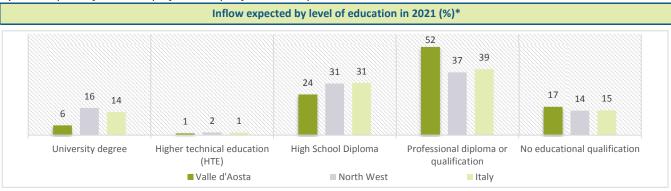
Skills considered of "high" importance according to the main fields of study in the region*										
Key:		Sc	oft		Green	Tecl	nnologio	cal	Comm	unicative
from 1% to 33%			_	tability		and		gies to	any	gn
from 34% to 66%	group	olving	nomous	and adap	iving and lental illity	ematical a methods	skills	"4.0" technologies to vate processes	cate comp in in Italia	cate comp in in forei
from 67% to 100%	Work in a	Problem solving	Work autonomously	Flexibility and adaptability	Energy saving and environmental sustainability	Use mathematical and computer methods and languages	Use digital skills	Use "4.0" technolog innovate processes	Communicate company information in Italian	Communicate company information in foreign languages
UNIVERSITY	86%	71%	62%	80%	30%	47%	59%	24%	60%	34%
Economics specialisation	85%	79%	71%	84%	43%	49%	70%	31%	73%	54%
Teaching and education specialisation	91%	73%	59%	74%	8%	45%	54%	9%	45%	19%
Civil engineering and architecture specialisation	80%	73%	72%	80%	58%	38%	92%	19%	73%	33%
HIGHER TECHNICAL EDUCATION (HTE)	76%	78%	76%	85%	53%	39%	64%	20%	61%	52%
SECONDARY (5-year diploma)	60%	42%	42%	61%	39%	19%	24%	12%	46%	29%
Administration, finance and marketing specialisation	68%	52%	49%	67%	31%	26%	42%	8%	55%	40%
Social and healthcare specialisation	68%	28%	25%	48%	45%	3%	0%	5%	43%	4%
Tourism, food and wine and hospitality specialisation	59%	50%	56%	69%	51%	30%	38%	24%	59%	68%
Professional QUALIFICATION (3-year) or professional DIPLOMA (4-year)**	50%	30%	44%	59%	46%	15%	6%	7%	32%	23%
Catering specialisation	56%	32%	50%	62%	50%	20%	5%	8%	35%	32%
Building specialisation	38%	22%	39%	54%	0%	0%	5%	0%	25%	0%
Promotion and reception services specialisation	41%	34%	42%	49%	79%	15%	16%	9%	32%	28%

<sup>\*</sup> The skills with "high" importance are those to which the companies assign a score of 3 or 4.

<sup>\*\*</sup> The data refers to the potential inflow with a professional diploma or qualification. Please refer to the introductory text on page 6 "The fields of study that offer greatest job opportunities" for the definition of potential inflow.

#### FIELDS OF STUDY THAT OFFER THE GREATEST JOB OPPORTUNITIES

Below, there is some data related to the levels of education and qualifications most requested of the inflow of professional figures in 2021. Data on the demand for workers with professional diplomas or qualifications is presented based on two different approaches. In fact, in addition to workers with professional diplomas and qualifications expressly indicated ("explicit inflow"), companies are looking for workers who generically went through "compulsory education". With a specific in-depth study, there have been cases in which the request for workers who have generically gone through "compulsory education" was associated with professions for which there are three-year professional training courses formally included among the 26 in the State Regional Agreement of 1 August 2019. A further potential demand for professional qualifications was thus identified and, when added to the demand explicitly expressed by the companies as part of the survey, provides an overall estimate of the "potential inflow" expected by the companies for which a professional qualification is required.

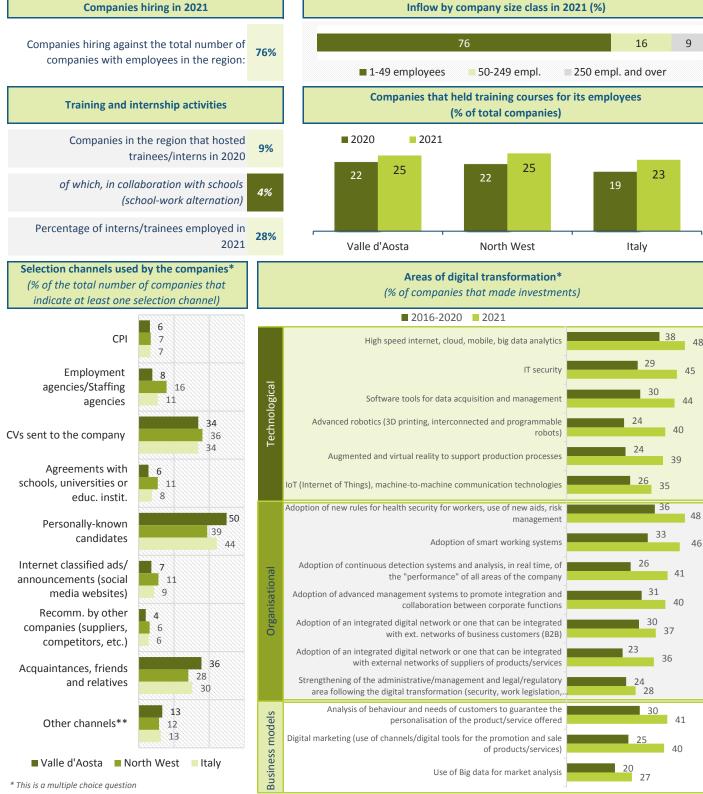


<sup>\*</sup> The data regarding Professional diplomas or qualifications refers to potential inflow

The	e fields of study most	highly requested in the	region		
		Expected inflow (a.v.)	% of the total	% difficult to recruit	% with experience
<b>Jniversity</b>		1,000	6%	39%	84%
of whom with post-graduate education		162	16%	54%	99%
Economics specialisation			300	18%	72%
Teaching and education specialisation		210		43%	99%
Civil engineering and architecture specialisation	UOU			42%	66%
Higher technical education (HTE)		180	1%	64%	82%
SECONDARY (5-year diploma)		4,210	24%	39%	71%
Administration, finance and marketing specialisation			1,010	25%	67%
Social and healthcare specialisation			910	63%	76%
Tourism, food and wine and hospitality specialisation		790	)	35%	83%
Professional qualification (3-year) or	explicit inflow	6,180	35%	33%	67%
professional diploma (4-year)	potential inflow	9,140	<b>52</b> %	31%	65%
Catering specialisation		3,490 5,140		34%	66%
Building specialisation	500			32%	89%
Promotion and reception services specialisation	(330)))))))		licit inflow		
specialisation			ential inflow	13%	41%
	explicit inflow	the percentages of difficult to rec <b>5,900</b>	ruit inflow and inflo	w with experience refe  23%	r to potential infl <b>53%</b>
No educational qualification	potential inflow	2,940	17%	20%	45%

#### SEVERAL CHARACTERISTICS OF THE COMPANIES

This page presents several characteristics of the companies that are hiring, highlighting the relative share of the total number of companies with employees present in the region, and detailed breakdown by size class. The training carried out by companies for their employees in 2020 and 2021 and the share of companies that hosted trainees/interns in 2020 is also analysed. The page also presents some data on the investments made by companies in the various areas of digital transformation in 2021 and on the channels for selecting incoming personnel.



in newspapers, labour consultants, other channel

<sup>\*\*</sup>Trade associations/trade unions, classified ads/announcements \* Companies that declared they made investments of high importance for corporate strategies in the 2016-2020 period and in 2021 in relation to each aspect of digital transformation

#### Note on methodology:

The data presented comes from the Excelsior survey carried out by Unioncamere in agreement with the National Agency for Active Labour Policies (ANPAL). The survey, which is included in the National Statistical Programme (UCC-00007) among those that imply an obligatory response, has been carried out on a monthly basis since 2017.

The information contained in this bulletin was acquired by processing all the information obtained through the monthly surveys carried out up until August 2021, mainly by using the compilation technique in CAWI mode, carrying out approximately 282,500 interviews at companies, a representative sample of companies with employees in 2020 in the various industrial and service sectors. The main innovation introduced, starting from the 2017 survey, concerns the adoption of specific modelling of the historical series of data, obtained from administrative sources on businesses and employment and appropriately integrated with the sample data relative to each monthly survey, in order to assess the forecasted inflow. The concept of inflow (i.e. the number of work contracts that companies intend to enter into within a given period) and their relative characteristics has also been extended to the flow of collaborators, agency workers, and other non-salaried workers, in addition to the employment of salaried workers. The data regarding the forecast for the entire year therefore no longer come from a specific annual survey, but from the integrated processing of the available monthly surveys.

The projection of the data from the monthly surveys and the strengthening of the integration between these and the administrative data, through a forecast model, as previously mentioned, allow comparisons with the forecasts made in the years prior to 2017 only in trend and qualitative terms. In this bulletin, the analysis focuses mainly on the characteristics of the planned inflow in 2021, according to the professional profiles and levels of education requested. The results of the survey are available at provincial and regional level according to a variable number of economic sectors, obtained as a grouping of economic activity codes of the ATECO2007 classification. The distribution of inflow envisaged by "professional group" refers to the codes of the ISTAT CP2011 classification.

**Excelsior Informa**is created by Unioncamere in collaboration with ANPAL as part of the Excelsior Information System.

For in-depth information, refer to the following website: **http://excelsior.unioncamere.net** where data and analyses referring to all the regions and all the provinces is available.

The partial or total reproduction and/or distribution of the tables contained in this publication is only permitted with full acknowledgement of the source: Unioncamere - ANPAL, Excelsior Information System.